# **Low-Carbon Housing Project**

Calvin University - Engineering 333B - Thermal System Design - 2021



## 

#### **Project Overview**

In 2020, residences used 21% of all final energy in the United States<sub>[1]</sub> and were responsible for 20% of all U.S. carbon dioxide emissions<sub>[2]</sub> (henceforth referred to as carbon emissions). Habitat for Humanity for Kent County is endeavoring to design homes that reduce energy consumption, energy expenditures, and carbon emissions. They have established a goal of a "low carbon footprint build" that will minimize energy consumption and carbon emissions, both during construction and across the lifetime of the house. To accomplish this goal, Habitat for Humanity for Kent County partnered with Calvin's ENGR 333 – Thermal System Design and asked two guiding questions for this project:

- What is the expected carbon emissions savings of the low carbon footprint build house?
- If not carbon-neutral, how can carbon emissions be reduced by a further 20%?

#### **Preliminary Analysis**

Analysis consisted of quantifying the lifetime total carbon emission of two different houses:

- Woolsey: a previously constructed traditional Habitat for Humanity house
- London: an under-construction fully electrified house that does not use natural gas

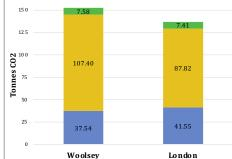
Quantification was done by three teams focused on specific sources of emissions with an additional design-oriented team.

- **On-Site**: carbon emissions associated with on-site activities during construction of the houses
- Embodied: carbon emissions embodied within the materials of the houses
- Utilities: carbon emissions associated with the primary utilities (electricity and natural gas) of the household throughout their expected lifetimes
- **Design:** focused on the questions regarding emission reductions through the generation of design options to be analyzed for carbon reduction

### **Preliminary Results**

Carbon Totals (Tonnes CO2)

Embodied Utilities Onsite



#### **Design Options**

Since the new carbon footprint build house (London) was not carbon neutral, work was done to reduce associated carbon emissions by 20%. This work took the form of design option and focused on relatively small changes to the house with the goal of emission reduction

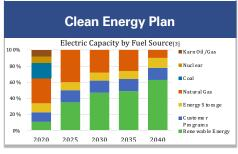
- Design Option 1: ROCKWOOL Insulation
   Replaces DOW Foam to decrease embodied carbon
- Design Option 2: Double Insulated Vinyl Siding
   Replaces standard vinyl sidings to increase wall R value
- Design Option 3: Portland Limestone Cement (PLC)
   Replaces Portland Cement to lower embodied carbon
- Design Option 4: 3-Pane Argon Windows
   Replaces traditional Double Pane Vinyl Windows to
   decrease U value of windows (increase R value)
- Design Option 5: Increased XPS Insulation
   Increases the thickness of DOW Foam by 33% to increase wall R value
- Design Option 6: Solar Panels Generates electricity to reduce electricity usage
- Design Option 7: Handifoam Wall Insulation
   Replace blow-in-cellulose Insulation within the wall
   to increase wall R value
- Design Option 8: Handifoam Roof Insulation Replace blow-in-cellulose Insulation within the roof to increase roof R value

Ultimately, options 1 and 3 were not productive as the decreased embodied carbon did not counteract the increase heat loss and associated emissions.

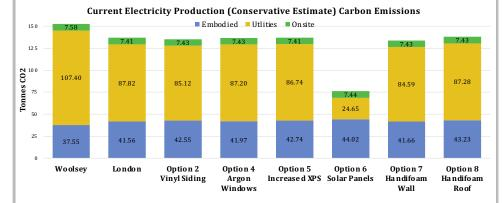
#### **Electricity Emissions**

Preliminary analysis showed the importance of electricity and natural gas usage in terms of carbon emissions. This established a need to account for the changing factor of these emissions as utility companies move toward more renewable energy.

A conservative estimate was formed using  $4.99 \times 10^4$ Tonnes/kWhr based on the ratio of carbon emissions to electricity generation in the Michigan for 2021. A more optimistic estimate was found by accounting for Consumer Energy's 2021 Sustainability Plan<sub>[3]</sub> as depicted in the figure below. This analysis yielded an average factor of  $3.68 \times 10^4$ Tonnes/kWhr which is clear improvement and contributes to the goals of Habitat for Humanity.







#### Consumer's Energy 2021 Clean Energy Plan Carbon Emissions



#### Conclusions

The analysis concluded that design options 5 and 8 resulted in an increased amount of carbon emissions.

In combination, the remaining design options account for a total reduction of 48.4% of net carbon emissions, exceeding the 20% goal. Ultimately, design option 4 proved to be the most beneficial, especially when using the conservative current electricity conversion model accounting for a 44.4% and 32.2% reduction for the two estimates.

Overall, the London house proved to be a successful carbon footprint house. The electrification is a success with the heat pump proving to be far more efficient than a traditional furnace. Despite this, the house, even with the possible 48.4% reduction, is far from carbon neutral and continued efforts must be made. Habitat for Humanity must continue to focus on optimizing efficiency of the heating/cooling systems and appliances, in addition to an environmentally friendly construction processes.

### References

 Energy Data Fact, Residential Program Guide. Office of Energy Efficiency & Renewable Energy
 Today in Energy July 26, 2021. US Energy Information Administration
 2021 Clean Energy Plan. Consumer's Energy

#### Acknowledgements

We would like to thank Habitat for Humanity for Kent County for this opportunity.

Special thanks to Mark Ogland-Hand, our Habitat for Humanity correspondent, for the tremendous amount of help in research, direction, and excitement.

Additionally, we would like to thank the Calvin University Department of Engineering and Professor Heun for advice and guidance throughout this project.